Brass Architectural Collection Pendant 80, 2017












Brass Architectural Collection Pendant 80, 2017 Polished brass or polished nickel-plated brass Mouth blown opaline glass Pendant rod length to order



Bulb specifications 120V / 240V G9, 25W frosted halogen bulb 260lm / 3000K

### Product specifications

Input voltage: 120V / 240V Maximum wattage: 25W

Dimmable: yes

P80 Rod weight: ~1.5kg

Pendant rod length to order with maximum rod length 2m.
Please supply required drop length of fixture, measured from the ceiling to bottom fitting at time of order.
Please allow 25mm tolerance of drop length.

Available with Ø 62mm or Ø 120mm ceiling rose.

## Cleaning Instructions

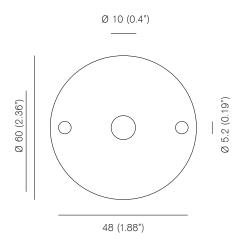
Before cleaning, lighting fixtures must be turned off and unplugged from mains electricity. Whilst cleaning them please be extremely careful and use the white cot ton gloves provided in the product box.

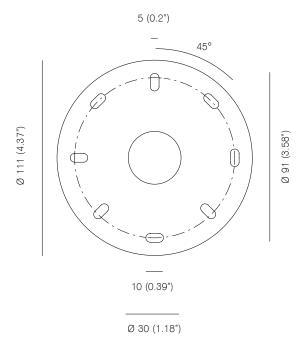
Polished brass: As the item is unlacquered, it naturally oxidises (darkens). Upon touching the items without gloves, finger prints are likely to occur and leave marks. Use a good quality brass cleaning liquid and follow the product instructions using the extra soft dust cloth. Do not apply pressure on persistent marks. Remove them using repeated gentle motions and by reapplying the brass cleaning liquid.

Polished nickel: Use a lightly damp soft dust cloth and gently go over marks until clean. Dry it afterwards with a soft dust cloth. Make sure the product is completely dry before switching the electricity on.

Opaline glass: Remove the opaline glass sphere from the product. Using a lightly damp cloth, clean only the outside of the sphere and dry it with a dry soft dust cloth. Only put the glass sphere back on the product once it is fully dry.

### Backplate






Mounting screws not included.
5mm countersunk screw recommended.

Brass Architectural Collection Pendant 150, 2017











Brass Architectural Collection Pendant 150, 2017 Polished brass or polished nickel-plated brass Mouth blown opaline glass Pendant rod length to order



Bulb specifications 240V G9 40W frosted halogen bulb 460 lm / 2800K

Bulb specifications 120V G9 40W frosted halogen bulb 350 lm / 2800K

#### Product specifications

Input voltage: 120V / 240V Maximum wattage: 40W

Dimmable: yes

P150 Rod weight: ~2.5kg

Pendant rod length to order with maximum rod length 2m.

Please supply required drop length of fixture, measured from the ceiling to bottom fitting at time of order.

Please allow 25mm tolerance of drop length.

Available with Ø 62mm or Ø 120mm ceiling rose.

### Cleaning Instructions

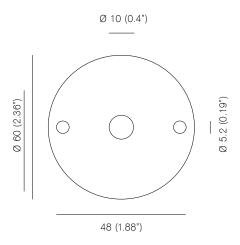
Before cleaning, lighting fixtures must be turned off and unplugged from mains electricity. Whilst cleaning them please be extremely careful and use the white cot ton gloves provided in the product box.

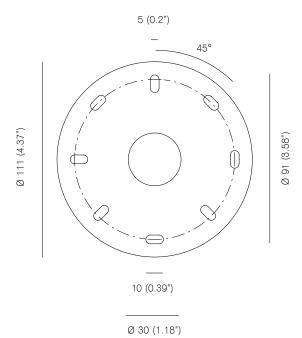
Polished brass: As the item is unlacquered, it naturally oxidises (darkens). Upon touching the items without gloves, finger prints are likely to occur and leave marks. Use a good quality brass cleaning liquid and follow the product instructions using the extra soft dust cloth. Do not apply pressure on persistent marks. Remove them using repeated gentle motions and by reapplying the brass cleaning liquid.

Polished nickel: Use a lightly damp soft dust cloth and gently go over marks until clean. Dry it afterwards with a soft dust cloth. Make sure the product is completely dry before switching the electricity on.

Opaline glass: Remove the opaline glass sphere from the product. Using a lightly damp cloth, clean only the outside of the sphere and dry it with a dry soft dust cloth. Only put the glass sphere back on the product once it is fully dry.

## Backplate





Mounting screws not included.
5mm countersunk screw recommended

Brass Architectural Collection Pendant 250, 2017












Brass Architectural Collection Pendant 250, 2017 Polished brass or polished nickel-plated brass Mouth blown opaline glass Pendant rod length to order



Bulb specifications 240V E14, 40W opal halogen bulb 350lm / 2800K

Bulb specifications 120V E12, 40W opal halogen bulb 350lm / 2800K

### Product specifications

Input voltage: 120V / 240V Maximum wattage: 40W

Dimmable: yes

P20 rod weight: ~3.5kg

Pendant rod length to order with maximum rod length 2m.

Please supply required drop length of fixture, measured from the ceiling to bottom fitting at time of order.

Please allow 25mm tolerance of drop length.

Available with Ø 62mm or Ø 120mm ceiling rose.

### Cleaning Instructions

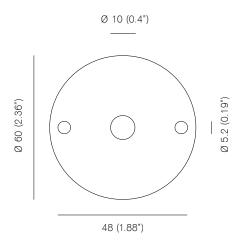
Before cleaning, lighting fixtures must be turned off and unplugged from mains electricity. Whilst cleaning them please be extremely careful and use the white cot ton gloves provided in the product box.

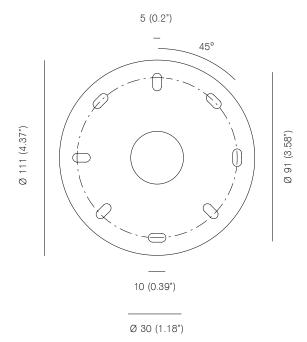
Polished brass: As the item is unlacquered, it naturally oxidises (darkens). Upon touching the items without gloves, finger prints are likely to occur and leave marks. Use a good quality brass cleaning liquid and follow the product instructions using the extra soft dust cloth. Do not apply pressure on persistent marks. Remove them using repeated gentle motions and by reapplying the brass cleaning liquid.

Polished nickel: Use a lightly damp soft dust cloth and gently go over marks until clean. Dry it af aterwards with a soft dust cloth. Make sure the product is completely dry before switching the electricity on.

Opaline glass: Remove the opaline glass sphere from the product. Using a lightly damp cloth, clean only the outside of the sphere and dry it with a dry soft dust cloth. Only put the glass sphere back on the product once it is fully dry.

## Backplate





Mounting screws not included.
5mm countersunk screw recommended.

Brass Architectural Collection Pendant 350, 2017












Brass Architectural Collection Pendant 350, 2017 Polished brass or polished nickel-plated brass Mouth blown opaline glass Pendant rod length to order



Ø 350 (13.78")

Bulb specifications 240V E14, 40W opal halogen bulb 350lm / 2800K

Bulb specifications 120V E12, 40W opal halogen bulb 350lm / 2800K

### Product specifications

Input voltage: 120V / 240V Maximum wattage: 40W

Dimmable: yes

P20 rod weight: ~4.5kg

Pendant rod length to order with maximum rod length 2m.

Please supply required drop length of fixture, measured from the ceiling to bottom fitting at time of order.

Please allow 25mm tolerance of drop length.

Available with Ø 62mm or Ø 120mm ceiling rose.

### Cleaning Instructions

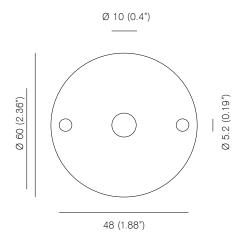
Before cleaning, lighting fixtures must be turned off and unplugged from mains electricity. Whilst cleaning them please be extremely careful and use the white cot ton gloves provided in the product box.

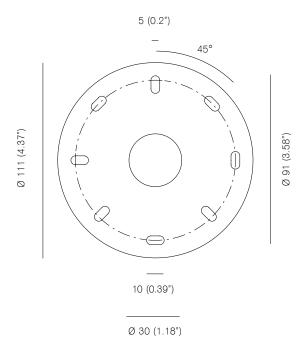
Polished brass: As the item is unlacquered, it naturally oxidises (darkens). Upon touching the items without gloves, finger prints are likely to occur and leave marks. Use a good quality brass cleaning liquid and follow the product instructions using the extra soft dust cloth. Do not apply pressure on persistent marks. Remove them using repeated gentle motions and by reapplying the brass cleaning liquid.

Polished nickel: Use a lightly damp soft dust cloth and gently go over marks until clean. Dry it af aterwards with a soft dust cloth. Make sure the product is completely dry before switching the electricity on.

Opaline glass: Remove the opaline glass sphere from the product. Using a lightly damp cloth, clean only the outside of the sphere and dry it with a dry soft dust cloth. Only put the glass sphere back on the product once it is fully dry.

## Backplate





Mounting screws not included.
5mm countersunk screw recommended

Michael Anastassiades' design philosophy is to preserve the inherent qualities of given material. All of our products are handmade and come in natural finishes, exposed to the elements without any protective lacquers. We look at oxidisation as part of a process that adds to the patina of an object, increasing beauty with time. We try our best for all goods to leave our premises in pristine condition, but sometimes products may arrive with minor oxidisation marks.

Whilst every effort is made to ensure accurate representation of product colours, finishes and dimensions, Michael Anastassiades Ltd reserves the right to alter these details without notice, in compliance with its own production needs, technological changes or in response to the current market needs. Colour swatches are for reference only; Michael Anastassiades Ltd cannot guarantee exact colour match for any product finishes.

All designs are protected under copyright law. Michael Anastassiades holds the exclusive manufacturing and distribution rights worldwide. Copying will be prosecuted.

Michael Anastassiades Ltd.
50 Rochester Pl, London NW1 9JX, UK
T +44 (0)20 7928 7527
sales@michaelanastassiades.com
www.michaelanastassiades.com
© 2019 Michael Anastassiades Ltd. All rights reserved.